SOLAR POST CAP



See <u>www.ultrabrighttech.com</u> for other color & size options

Solar Post Cap:

Ultra Bright's **Solar Post Cap Light** is the most advanced, powerful, robust, solar fence post light available. Add safety, elegance and ambience to your deck without the hassle of electrical wiring! Patented magnet technology allows users to easily adjust between 7-brightness levels to meet seasonal performance, brightness, & run preference.

Each side of the light has 12 white ultra-high intensity downward shining LEDs that automatically turn on at dusk and turn off at dawn. Swipe the magnet quickly over the solar panel to adjust between 7 brightness levels or "OFF".









4-Season Rated





Copyright Protected Design

LIGHT CHARACTERISTICS

Lumens output

12 Ultra-High Intensity White LEDs

5 -35 Lumens
*Varies with Brightness Levels

Available LED Colors White

Light Mode Constant * Variable Brightness

Visible Range 100m-200m+ Horizontal Output (degrees) 360°

Vertical Divergence (degrees) 180° LED Life Expectancy (hours) > 100,000 hrs

ELECTRICAL CHARACTERISTICS

Circuit Protection

Integrated / Overcharge / Over Discharge / Constant Current

Nominal Voltage (v)

3.2v Battery, 4v Solar

Power / Brightness Levels

7 Levels, User Adjustable with Magnet

Autonomy (hours) 10-140hrs *On full Charge

* Varies with Brightness Setting

Temperature Range 14-158° Fahrenheit

SOLAR CHARACTERISTICS

Solar Module Type Tempered Glass + Monocrystalline Cell Power (watts) 0.8 Watts

Solar Module Efficiency (%) 18 % Super High Efficiency Cells

POWER SUPPLY

Battery Type NiMh
Battery Size 2pcs AA 1.2v
Battery Capacity (mAh) 1200 mA

Nominal Voltage (v) 2.4v (2pcs 1.2v AA Batteries)

Battery Service Life 1-3 years

*(Varies with local Environment)

Battery Service Access Yes: User Changeable / Replaceable

PHYSICAL CHARACTERISTICS

Body Material High Performance ASA
Lens Material Bayer UV Stabilized Poly Carbonate

External Lens Design Smooth / Clear

Internal Lens design NA
Water Proof Rating IP 68

Base Options: (Post Sizes)

→ 4.00"x4.00" – (Generic/Vinyl)

→ 3.5"x3.5" – (Generic/Wood)

 Height
 2.55" (65mm)

 Width / Width
 5.5" x 5.5" (140mm)

 Weight
 1.10 lbs / (0.50 kg)

OTHER

Other Options & Sizes Please Contact

1yr Limited Warranty * Information subject to change without notice



Ultra Bright Tech
100 Industrial Dr.
Avilla, IN 46710


Phone: 260-239-0974 / 260-918-2758
E-mail sales@ultrabrighttech.com
Web: www.ultrabrighttech.com

SOLAR POST CAP

- 4-10X More Powerful Solar Panel
- 5-20X Brighter Light
- 10x Longer Service Life

- 7 Adjustable Brightness Levels
- IP 68 Waterproof Electronics
- 12 Ultra Bright White LEDs

* NOTE: Information is a general reference in comparison to the best solar fence post lights we were able to find on the market.







Copyright Protected Design







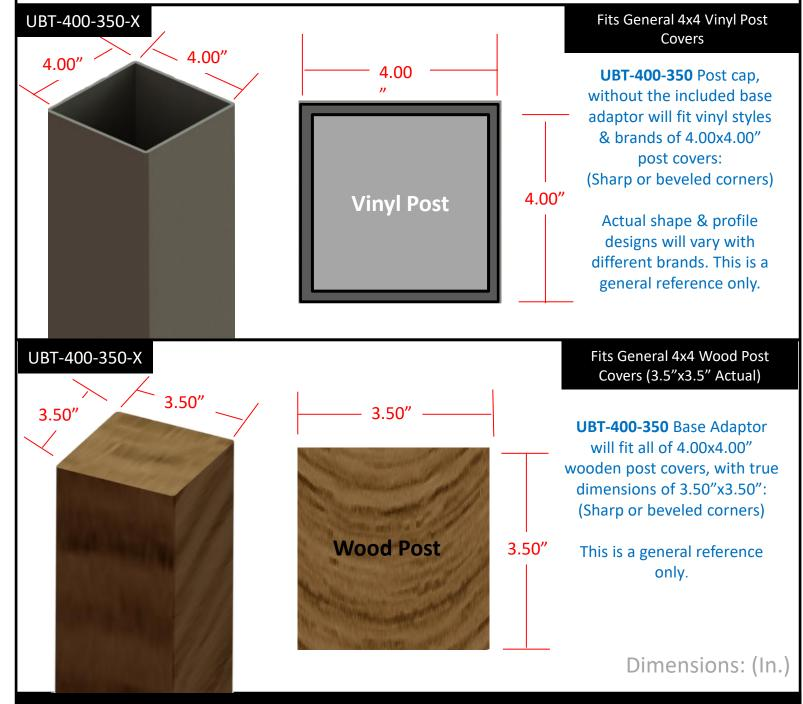


1-Sasson Rated



Ultra Bright Tech 100 Industrial Dr. Avilla, IN 46710 Phone: 260-239-0974 / 260-918-2758 E-mail sales@ultrabrighttech.com Web: www.ultrabrighttech.com

BASE OPTIO	BASE OPTIONS AVAILABLE FOR THIS MODEL				
Ultra Bright Base Option	Fits General Post Size	* Various Popular Brands / Series			
UBT-400-350-X	4.00" x 4.00" Inch	VINYL/Generic 4x4 Post Covers			
UBT-400-350-X	3.50" x 3.50"	WOOD/Generic 4x4 Post Covers			






Ultra Bright Tech 100 Industrial Dr. Avilla, IN 46710

Phone: 260-239-0974 / 260-918-2758 E-mail sales@ultrabrighttech.com Web: www.ultrabrighttech.com

SOLAR POST CAP (ULTRA BR.

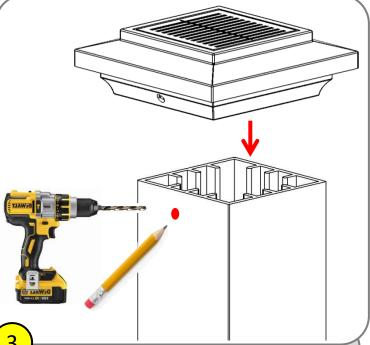




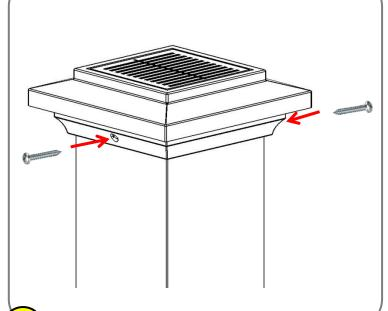
Use a screwdriver to remove the battery cover & connect the battery: NOTE: Align the connectors before joining.



Ensure the silicone pad is under the battery cover and reinstall the cover in place. Tighten all screws to ensure a waterproof seal.



Place the solar Post Cap on the post. Mark both holes on the post. Use an appropriate drill bit to make a small pilot hole for the provided screws.



Use the provided screws to secure your solar post light to the post.



Ultra Bright Tech 100 Industrial Dr. Avilla, IN 46710

Phone: 260-239-0974 / 260-918-2758 E-mail sales@ultrabrighttech.com Web: www.ultrabrighttech.com

SOLAR POST CAP (ULTRA BRIGHT



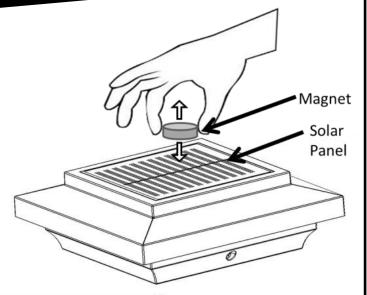


BRIGHTNESS SWITCH

Wave the magnet over the solar panel at NIGHT until you find the activation area which changes the brightness level. This operation only works at NIGHT or in absence of light.

Swipe the magnet quickly across the solar panel activation area to change between brightness levels & OFF.

NOTE: In the OFF mode the battery will still charge during the daytime, however at night the light will NOT turn on.



NOTE: A quick swiping motion across the solar panel works best!

	4	4	4	4	4	
LED BRIGHTNESS	RUN TIME BASED ON BATTERY CHARGE LEVEL					
LEVEL	100%	80%	60%	40%	20%	
7	10	8	6	4	2	
6	13	10	8	5	3	
5	15	12	9	6	3	
4	20	16	12	8	4	
3	29	23	17	11	6	
2	50	40	30	20	10	
1	100	80	60	40	20	
OFF	OFF	OFF	OFF	OFF	OFF	

NOTE: RUN TIMES ARE BASED ON A FULL CHARGE: MANY FACTORS MAY PREVENT A FULL CHARGE SEE BELOW

- **TESTING:** Place entire light in a dark room. Light should turn on, if not, swipe the magnet over the solar panel until light turns on.
- Run times will vary significantly based on factors such as; Sun Exposure, Season, Angle of Sunlight, Geographic Location, Shading, Installed Location/Position, Battery Condition, and most importantly, the <u>Brightness Setting in comparison to the yearly season</u>.
- The following run times should only be used as a general reference and are not guaranteed. Consider your local environment
- Lower brightness settings use less power and leave more reserve power for cloudy days where less recharging takes place.

PRODUCT & WARRANTY REGISTRATION: Visit www.ultrabrighttech.com/registration

Ultra Bright Technologies 1-Year Limited Warranty

The retailer warrants the Solar Lights to be free from defects in workmanship and material present at time of shipment from the factory for a period of one year after the date of purchase by the original purchaser. We agree to correct such defects without charge or at our option replace with a comparable or superior model if the product is returned to the retailer. To obtain warranty service, you must present a copy of the receipt as proof of purchase. All costs of removing and reinstalling the product are you responsibility. Damage to any part such as by accident or misuse or improper installation or by affixing any accessories, is not covered by this warranty. There is no other express warranty. The retailer hereby disclaims any and all warranties, including but not limited to, those of merchantability and fitness for a particular purpose to the extent permitted by law. The duration of any implied warranty, which cannot be disclaimed, is limited to the time period as specified in the express warranty. Some states do no allow limitation on how long an implied warranty lasts, so the above limitation may not apply to you. The retailer shall not be liable for incidental, consequential, or special damages arising out of or in connection with product use or performance except as may otherwise be accorded by law. Some states do not allow the exclusion of incidental or consequential damage, so the above exclusion or limitation may apply to you. This warranty gives specific legal rights, and you may also have other rights, which vary from state to state. This warranty supersedes all prior warranties.