

See www.ultrabrighttech.com for other color & size options

Solar Post Cap:

Ultra Bright's **Solar Post Cap Light** is the most advanced, powerful, robust, solar fence post light available. Add safety, elegance and ambience to your deck without the hassle of electrical wiring! Patented magnet technology allows users to easily adjust between 7-brightness levels to meet seasonal performance, brightness, & run preference.

Each side of the light has white, amber, and blue ultrahigh intensity downward shining LEDs that automatically turn on at dusk and turn off at dawn. Hold a magnet for 5 seconds over the solar panel and the solar post cap light will change between the illuminating colors. Swipe the magnet quickly over the solar panel to adjust between 7 brightness levels or "OFF".











4-Season Rated





Copyright Protected Design

LIGHT CHARACTERISTICS

36-Ultra High Intensity LEDs **Light Source** 12-White, 12-Blue, 12-Amber 5/10/17/25/32/40/50 *Varies with Lumens output **Brightness Levels** Available LED Colors White, Blue & Amber Constant *7-Brightness levels Light Mode Visible Range 100m-200m+ (Depending on Settings) 360° Horizontal Output (degrees) Vertical Divergence (degrees) 180° LED Life Expectancy (hours) > 100,000 hrs

ELECTRICAL CHARACTERISTICS

Circuit Protection

Integrated / Overcharge / Over Discharge / Constant Current

Nominal Voltage (v)

3.2v Battery, 4v Solar

Power / Brightness Levels

7 Levels, User Adjustable with Magnet

Autonomy (hours)

10-140hrs *On full Charge * Varies with brightness/color

Temperature Range

14-158° Fahrenheit

SOLAR CHARACTERISTICS

Solar Module Type Tempered Glass + Monocrystalline Cell
Power (watts) 1.00 Watts
Solar Module Efficiency (%) 18 % Super High Efficiency Cells

POWER SUPPLY

Battery Type LiFePo4 (Lithium Phosphate)

Battery Size 1pcs IFR 18650E

Battery Capacity (mAh) 1,400 mA

Nominal Voltage (v) 3.2v

Battery Service Life 1-3 years *(Varies with local Environment)

Battery Service Access Yes: User Changeable / Replaceable

PHYSICAL CHARACTERISTICS

Body Material High Performance ASA Bayer UV Stabilized Poly Carbonate Lens Material Smooth / Clear External Lens Design Internal Lens design NA Water Proof Rating **IP 68** 5.10"x5.10" – (TimberTech Brand) Base Options: (Post Sizes) > 5.00"x5.00" - (All Brands / Generic) Height 2-5/8" (67mm) Width / Width 7" x 7" (178x178mm) Weight 2.1 lbs

OTHER

Other Options & Sizes Please Contact

1yr Limited Warranty * Information subject to change without notice

Phone: 260-239-0974 / 260-918-2758

Fax: 260-918-3540

E-mail sales@ultrabrighttech.com Web: www.ultrabrighttech.com




Ultra Bright Tech 100 Industrial Dr. Avilla, IN 46710

- 4-10X More Powerful Solar Panel
- 5-20X Brighter Light
- 10x Longer Service Life
- Changeable LED Colors (

- Lithium Phosphate Battery
- 7 Adjustable Brightness Levels
- White/Blue/Amber LEDs

^{*} NOTE: Information is a general reference in comparison to the best solar fence post lights we were able to find on the market.





A PATENTS PENDING



Copyright Protected Design









4-Season Rated



Ultra Bright Tech 100 Industrial Dr. Avilla, IN 46710 Phone: 260-239-0974 / 260-918-2758

Fax: 260-918-3540

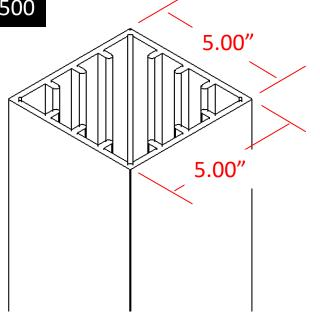
E-mail sales@ultrabrighttech.com Web: www.ultrabrighttech.com

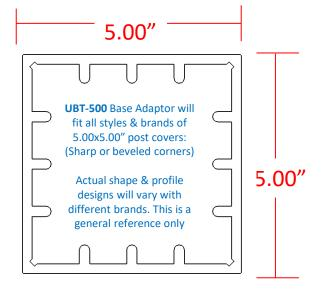
BASE OPTIONS AVAILABLE FOR THIS MODEL

Ultra Bright Base Option	Fits General Post Size	* Various Popular Brands / Series General 5x5 Post Covers	
UBT-500	5.00" x 5.00" Inch		
UBT 500-TT	5-1/16 x 5-16 Timber Tech ONLY	Timber Tech Post Covers ONLY	

UBT-500

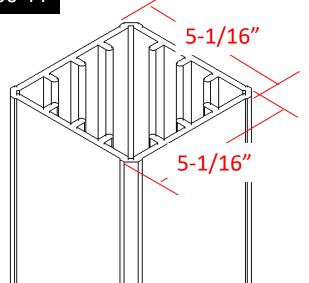
Fits General 5x5 Post Covers

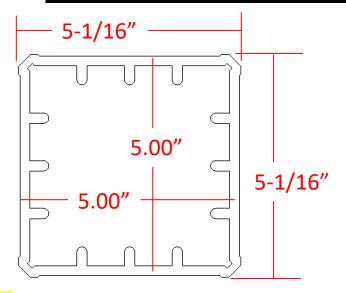




UBT-500-TT

Fits TimberTech ONLY Post Covers





NOTE: TimberTech Post Covers measure approximately 5-1/16" x 5-1/16" from the protruding corners. The flat sides will measure approximately 5.00x5.00". If you have TimberTech Post covers please make sure to order the correct base adaptor.

Dimensions: (In.)




Ultra Bright Tech 100 Industrial Dr. Avilla, IN 46710

Phone: 260-239-0974 / 260-918-2758

260-918-3540 Fax:

E-mail sales@ultrabrighttech.com Web: www.ultrabrighttech.com



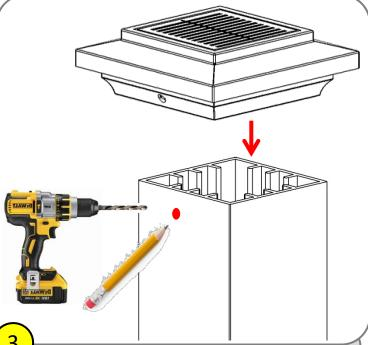


Use a screwdriver to remove the battery cover & connect the battery: NOTE: Align the connectors before joining.

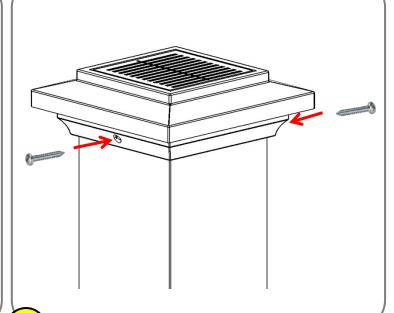
1

Phillips Screwdriver

2 Tighten all screws to ensure a waterproof seal.



Place the solar Post Cap on the post. Mark both holes on the post. Use an appropriate drill bit to make a small pilot hole for the provided screws.



Use the provided screws to secure your solar post light to the post.



Ultra Bright Tech 100 Industrial Dr. Avilla, IN 46710

Phone: 260-239-0974 / 260-918-2758

260-918-3540

E-mail sales@ultrabrighttech.com Web: www.ultrabrighttech.com

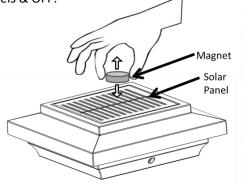


BRIGHTNESS SWITCH

Wave the magnet over the solar panel at NIGHT until you find the activation area which changes the brightness level. This operation only works at NIGHT or in absence of light.

Make a quick up & down motion over this area to change between brightness levels & OFF.

NOTE: moving too slowly may activate the magnet switch multiple times going through multiple levels at once. A quick motion will help.



4-Season Rated! Adjustable Power & Run Times.



	7	7	7	7	7	
LED BRIGHTNESS	RUN TIME BASED ON BATTERY CHARGE LEVEL					
LEVEL	100%	80%	60%	40%	20%	
7	10	8	6	4	2	
6	13	10	8	5	3	
5	15	12	9	6	3	
4	20	16	12	8	4	
3	29	23	17	11	6	
2	50	40	30	20	10	
1	100	80	60	40	20	
OFF	OFF	OFF	OFF	OFF	OFF	

NOTE: RUN TIMES ARE BASED ON A FULL CHARGE: MANY FACTORS MAY PREVENT A FULL CHARGE SEE BELOW

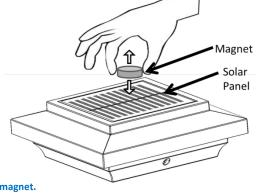
- **TESTING:** Place entire light in a dark room. Light should turn on, if not, swipe the magnet over the solar panel until light turns on.
- Run times will vary significantly based on factors such as; Sun Exposure, Season, Angle of Sunlight, Geographic Location, Shading, Installed Location/Position, Battery Condition, and most importantly, the Brightness Setting in comparison to the yearly season.
- The following run times should only be used as a general reference and are not guaranteed. Consider your local environment
- Lower brightness settings use less power and leave more reserve power for cloudy days where less recharging takes place.

COLOR CHANGING SWITCH Change illuminating colors on the fly!

Hold or place the magnet on top of the solar panel activation area for at least 5seconds: After 5 seconds the illuminating color will change: Repeat process to cycle between White / Blue / Amber LED illuminating colors.

If process did not work ensure the magnet is close enough to the activation area. Operation only works at NIGHT or in absence of light.

After desired color is achieved: use a quick up/down motion over the activation area to set the desired brightness level & run time shown in the previous step.



TIPS & TRICKS: If you purchased multiple units place multiple magnets together creating a stronger magnet. This will help increase the size of the activation area and allow you to activate the switch further from the light!

PRODUCT & WARRANTY REGISTRATION: Visit www.ultrabrighttech.com/registration

Ultra Bright Technologies 1-Year Limited Warranty

The retailer warrants the Solar Lights to be free from defects in workmanship and material present at time of shipment from the factory for a period of one year after the date of purchase by the original purchaser. We agree to correct such defects without charge or at our option replace with a comparable or superior model if the product is returned to the retailer. To obtain warranty service, you must present a copy of the receipt as proof of purchase. All costs of removing and reinstalling the product are you responsibility. Damage to any part such as by accident or misuse or improper installation or by affixing any accessories, is not covered by this warranty. There is no other express warranty. The retailer hereby disclaims any and all warranties, including but not limited to, those of merchantability and fitness for a particular purpose to the extent permitted by law. The duration of any implied warranty, which cannot be disclaimed, is limited to the time period as specified in the express warranty. Some states do no allow limitation on how long an implied warranty lasts, so the above limitation may not apply to you. The retailer shall not be liable for incidental, consequential, or special damages arising out of or in connection with product use or performance except as may otherwise be accorded by law. Some states do not allow the exclusion of incidental or consequential damage, so the above exclusion or limitation may apply to you. This warranty gives specific legal rights, and you may also have other rights, which vary from state to state. This warranty supersedes all prior warranties.