

UB-425TT-X



Pictured in white

See <u>www.ultrabrighttech.com</u> for other color & size options

## Solar Post Cap:

Ultra Bright's Solar Post Cap Light is the most advanced, powerful, robust, solar fence post light available. Add safety, elegance and ambience to your deck without the hassle of electrical wiring! Patented magnet technology allows users to easily adjust between 7-brightness levels to meet seasonal performance, brightness, & run preference.

Each side of the light has ultra-high intensity downward shining White LEDs that automatically turn on at dusk and turn off at dawn. Swipe the magnet quickly over the solar panel to adjust between 7 brightness levels or "OFF".













 $\mathbb{A} \!\!\! \downarrow \!\!\! \mathbb{A}$  patents pending  $(\mathbb{C})$ 



Copyright Protected Design

### LIGHT CHARACTERISTICS

Light Source 12-Ultra High Intensity White LEDs 5/10/15/20/25/30/35 \*Varies with Lumens output **Brightness Levels** Available LED Colors White Light Mode Constant \*7-Brightness levels Visible Range 100m-200m+ (Depending on Settings) Horizontal Output (degrees) 360°

Vertical Divergence (degrees) 180° LED Life Expectancy (hours) > 100.000 hrs

#### **ELECTRICAL CHARACTERISTICS**

Integrated / Overcharge / Over Circuit Protection Discharge / Constant Current Nominal Voltage (v) 2.4v Battery, 4v Solar Power / Brightness Levels 7 Levels, User Adjustable with Magnet 10-140hrs \*On full Charge Autonomy (hours) \* Varies with brightness Temperature Range 14-158° Fahrenheit

#### **SOLAR CHARACTERISTICS**

Tempered Glass + Monocrystalline Cell Solar Module Type Power (watts) 0.80 Watts Solar Module Efficiency (%) 18 % Super High Efficiency Cells

### **POWER SUPPLY**

**Battery Type** NiMh 2pcs AA 1.2v **Battery Size** Battery Capacity (mAh) 1,200 mA Nominal Voltage (v) 2.4v 1-3 years \*(Varies with local **Battery Service Life** Environment) **Battery Service Access** Yes: User Changeable / Replaceable

### PHYSICAL CHARACTERISTICS

**Body Material** High Performance ASA Lens Material Bayer UV Stabilized Poly Carbonate Smooth / Clear External Lens Design NA Internal Lens design WaterProof Rating IP 68 ➤ 4.25"x4.25" for TimberTech Brand Base Options: (Post Sizes) Radiance Rail Express Deck Posts Height 2.55" (65mm) Width / Width 5.5" x 5.5" (140 mm) Weight 1.1 lbs.

#### **OTHER**

Other Options & Sizes 1yr Limited Warranty \* Information subject to change without notice

Please Contact



Phone: 260-239-0974 / 260-918-2758 E-mail sales@ultrabrighttech.com Web: www.ultrabrighttech.com




# SOLAR POST CAP

- 4-10X More Powerful Solar Panel
- 5-20X Brighter Light
- 10x Longer Service Life
- Changeable LED Colors

- Lithium Phosphate Battery
- 7 Adjustable Brightness Levels
- ✓ IP 68 Waterproof Electronics
- Ultra-Bright White LEDs

<sup>\*</sup> NOTE: Information is a general reference in comparison to the best solar fence post lights we were able to find on the market.





A PATENTS PENDING



Copyright Protected Design









4-Season Rated

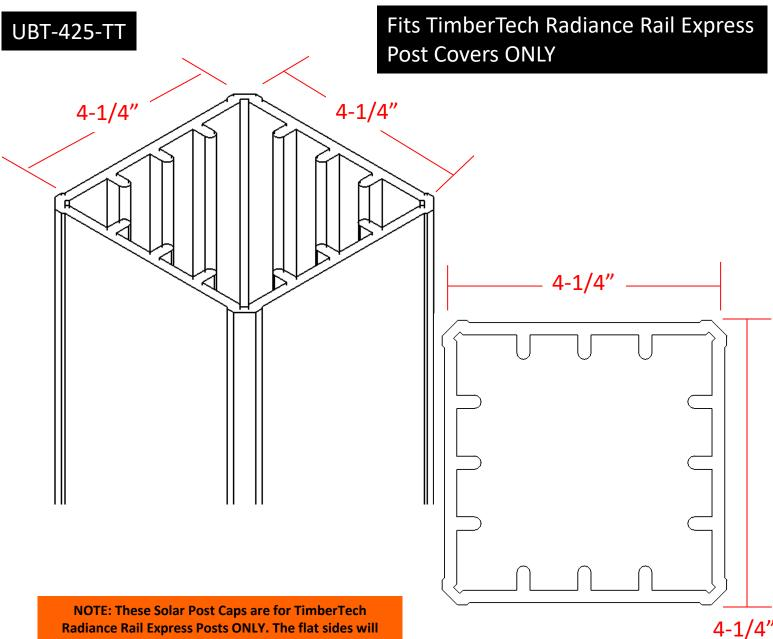


Ultra Bright Tech
100 Industrial Dr.
Avilla, IN 46710

Phone: 260-239-0974 / 260-918-2758
E-mail sales@ultrabrighttech.com
Web: www.ultrabrighttech.com

## **BASE OPTIONS AVAILABLE FOR THIS MODEL**

| Ultra Bright Base Option | Fits General Post Size         | * Various Popular Brands / Series |
|--------------------------|--------------------------------|-----------------------------------|
| UBT-500                  | 5.00" x 5.00" Inch             | General 5x5 Post Covers           |
| UBT 500-TT               | 5-1/16 x 5-16 Timber Tech ONLY | Timber Tech Post Covers ONLY      |



NOTE: These Solar Post Caps are for TimberTech
Radiance Rail Express Posts ONLY. The flat sides will
measure approximately 4.25x4.25". If you have
TimberTech Radiance Rail Post covers, please make sure
to order the correct base size.


Dimensions: (In.)



Phone: 260-239-0974 / 260-918-2758
I Dr. E-mail sales@ultrabrighttech.com
Web: www.ultrabrighttech.com



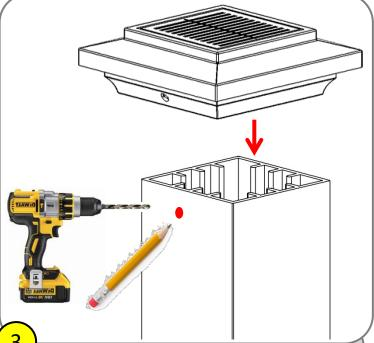
## SOLAR POST CAP



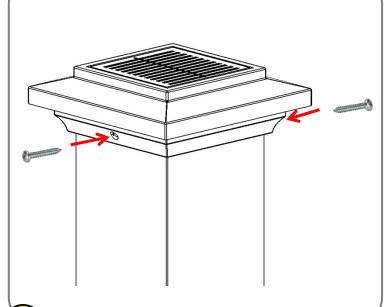
Use a screwdriver to remove the battery cover & connect the battery: NOTE: Align the connectors before joining.



2 Tighten all screws to ensure a waterproof seal.



Place the solar Post Cap on the post. Mark both holes on the post. Use an appropriate drill bit to make a small pilot hole for the provided screws.



Use the provided screws to secure your solar post light to the post.



Phone: 260-239-0974 / 260-918-2758 E-mail sales@ultrabrighttech.com Web: www.ultrabrighttech.com



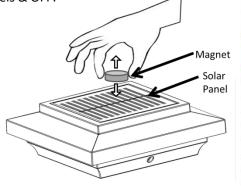
## SOLAR POST CAP

## **BRIGHTNESS SWITCH**

Wave the magnet over the solar panel at NIGHT until you find the activation area which changes the brightness level. This operation only works at NIGHT or in absence of light.

Make a quick up & down motion over this area to change between brightness levels & OFF.

NOTE: moving too slowly may activate the magnet switch multiple times going through multiple levels at once. A quick motion will help.



#### 4-Season Rated! Adjustable Power & Run Times.



|                | 1                                      | 7   | 7   | 7   | 7   |  |
|----------------|--|-----|-----|-----|-----|--|
| LED BRIGHTNESS | RUN TIME BASED ON BATTERY CHARGE LEVEL |     |     |     |     |  |
| LEVEL          | 100%                                   | 80% | 60% | 40% | 20% |  |
| 7              | 10                                     | 8   | 6   | 4   | 2   |  |
| 6              | 13                                     | 10  | 8   | 5   | 3   |  |
| 5              | 15                                     | 12  | 9   | 6   | 3   |  |
| 4              | 20                                     | 16  | 12  | 8   | 4   |  |
| 3              | 29                                     | 23  | 17  | 11  | 6   |  |
| 2              | 50                                     | 40  | 30  | 20  | 10  |  |
| 1              | 100                                    | 80  | 60  | 40  | 20  |  |
| OFF            | OFF                                    | OFF | OFF | OFF | OFF |  |

5

## NOTE: RUN TIMES ARE BASED ON A FULL CHARGE: MANY FACTORS MAY PREVENT A FULL CHARGE SEE BELOW

- **TESTING:** Place entire light in a dark room. Light should turn on, if not, swipe the magnet over the solar panel until light turns on.
- Run times will vary significantly based on factors such as; Sun Exposure, Season, Angle of Sunlight, Geographic Location, Shading, Installed Location/Position, Battery Condition, and most importantly, the <u>Brightness</u> Setting in comparison to the yearly season.
- The following run times should only be used as a general reference and are not guaranteed. Consider your local environment
- Lower brightness settings use less power and leave more reserve power for cloudy days where less recharging takes place.

### PRODUCT & WARRANTY REGISTRATION: Visit www.ultrabrighttech.com/registration

**Ultra Bright Technologies 1-Year Limited Warranty** 

The retailer warrants the Solar Lights to be free from defects in workmanship and material present at time of shipment from the factory for a period of one year after the date of purchase by the original purchaser. We agree to correct such defects without charge or at our option replace with a comparable or superior model if the product is returned to the retailer. To obtain warranty service, you must present a copy of the receipt as proof of purchase. All costs of removing and reinstalling the product are your responsibility. Damage to any part such as by accident or misuse or improper installation or by affixing any accessories, is not covered by this warranty. There is no other express warranty. The retailer hereby disclaims all warranties, including but not limited to, those of merchantability and fitness for a particular purpose to the extent permitted by law. The duration of any implied warranty, which cannot be disclaimed, is limited to the time period as specified in the express warranty. Some states do no allow limitation on how long an implied warranty lasts, so the above limitation may not apply to you. The retailer shall not be liable for incidental or consequential, or special damages arising out of or in connection with product use or performance except as may otherwise be accorded by law. Some states do not allow the exclusion of incidental or consequential damage, so the above exclusion or limitation may apply to you. This warranty gives specific legal rights, and you may also have other rights, which vary from state to state. This warranty supersedes all prior warranties.